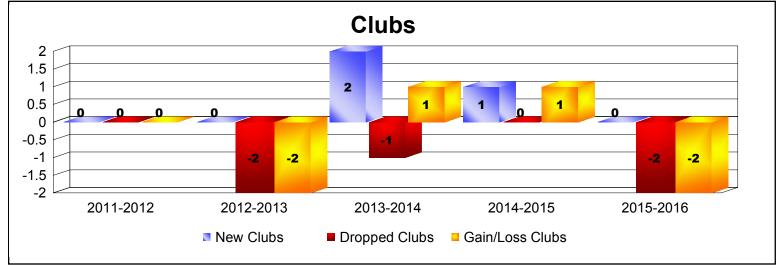
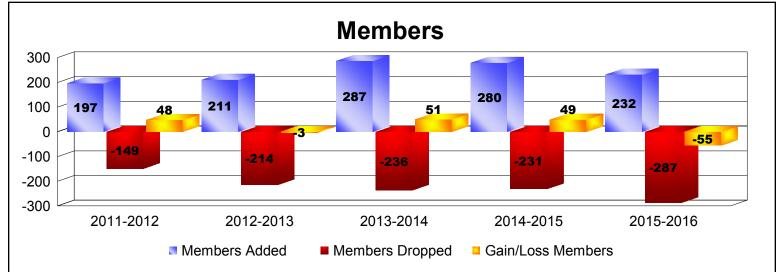
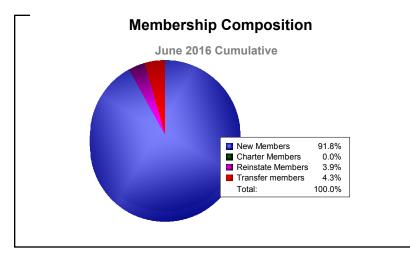
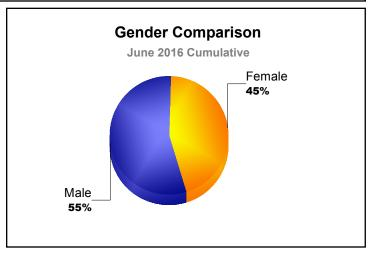
District 4 L4 As of June 2016 Cumulative

Year	New Clubs	Dropped Clubs	Gain/ Loss Clubs	New Members	Charter Members	Reinstate Members	Transfer Members	Total Member Added	Total Members Dropped	Gain/ Loss Members
2011-2012	0	0	0	182	0	3	12	197	-149	48
2012-2013	0	-2	-2	189	0	8	14	211	-214	-3
2013-2014	2	-1	1	225	44	14	4	287	-236	51
2014-2015	1	0	1	240	28	7	5	280	-231	49
2015-2016	0	-2	-2	213	0	9	10	232	-287	-55
Average	1	-1	0	210	14	8	9	241	-223	18









MBR0065 Page 1 of 1 9/15/2016 10:45:46AM